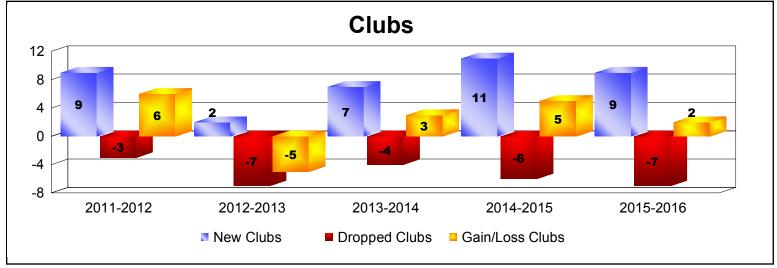
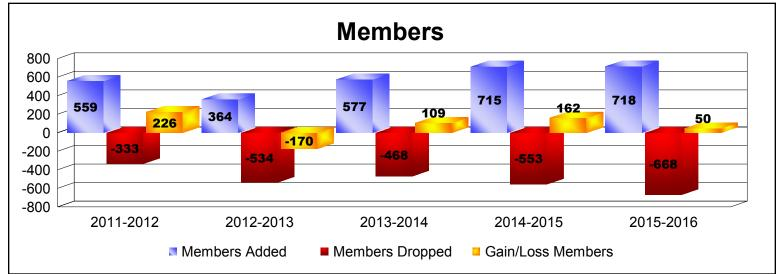
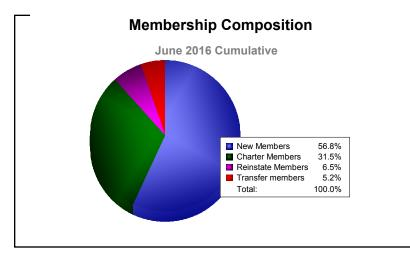
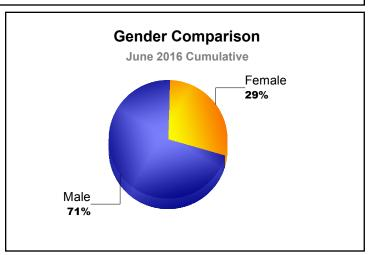
District 323 H1 As of June 2016 Cumulative

Year	New Clubs	Dropped Clubs	Gain/ Loss Clubs	New Members	Charter Members	Reinstate Members	Transfer Members	Total Member Added	Total Members Dropped	Gain/ Loss Members
2011-2012	9	-3	6	321	204	30	4	559	-333	226
2012-2013	2	-7	-5	290	43	26	5	364	-534	-170
2013-2014	7	-4	3	365	156	28	28	577	-468	109
2014-2015	11	-6	5	385	253	67	10	715	-553	162
2015-2016	9	-7	2	408	226	47	37	718	-668	50
Average	8	-5	2	354	176	40	17	587	-511	75









MBR0065 Page 1 of 1 9/15/2016 10:44:26AM